

TOWING & RECOVERY







WESTERN STAR A nice place to call work. The cab of the Western Star is luxurious. Yes, we said it. And just wait till you see it. Quiet, spacious, comfortable and completely new. There's even a navigation package, so you'll always know where you're going. Customers will be impressed and everyone will be safer with a steel cab that offers incredible visibility. You might feel spoiled. Almost. THE DURABILITY OF A SERIOUS TRUCK. On our trucks, every component is a critical component. That's important, especially for what

you do. So we use only parts that meet our standards for strength and longevity, just like we have since the beginning. After all, if it's not broke, don't fix it.



In your job, dependability is mandatory. After all, you're the one they call when they break down. With point-to-point wiring, you'll eliminate a possible point of failure, and more importantly, a chance of losing income.

READY, WILLING AND MORE THAN

Western Star® trucks are built to perform, with the high-quality components that stand up to the challenge of hard work. Sure, you can buy a less expensive truck. But that only costs you in the long run.

All hail the steel cab.

No aluminum or rivets here. Our galvannealed steel cabs are built to keep you safe. Extra gussets and reinforcements, bonded instead of riveted, precision welded for strength, then dipped and protected with a 17-stage e-coat process for long-lasting corrosion resistance and a superior paint finish. Strength and longevity are the goals. We'd say they've been exceeded.

The answer is yes.

The question, well, you'll have to supply that. With thousands of options and a work force dedicated to hand building the truck you need, Western Star delivers true factory customization, all backed by a single factory warranty. If there's something you need, just ask.



You need power. We have it.

When it comes to choosing an engine, compromise should never enter the conversation. We offer a variety of engines with horsepower and torque ratings to match your job. Getting what you want has never been easier.

ENGINE	HORSEPOWER	TORQUE
DETROIT™ DD13®	350-470	1250-1650lb-ft.
DETROIT™ DD15®	455-560	1550-1850lb-ft.
DETROIT™ DD16®	475-600	1750-2050lb-ft.
CUMMINS ISX15	400-600	1450-2050lb-ft.




EFFICIENCY. JUST ANOTHER WAY TO MAKE YOU SOME MONEY.

With Detroit™ BlueTec® emissions technology, you get everything you need to run profitably. Great power, dependability and up to 5% better fuel economy.*



DETROIT BLUEICE





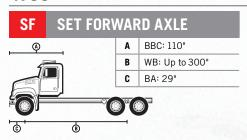
BODY BUILDER FRIENDLY.
We make trucks with the body builder-specific options that are designed to reduce installation time and ensure years of trouble-free operation. Plus, since we build each truck to your specifications, anything is possible. Pre-punched frame rails, front frame extensions, point-to-point power distribution, ample room between the seats to install controls the list goes on. Just ask your dealer.

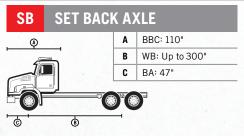
WESTERNSTAR.COM



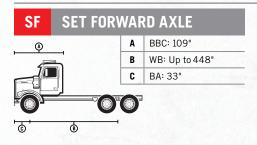
WESTERNSTAR.COM *Comparing a DD15 EPA 2010 engine with BlueTec emissions technology to a similarly spec'ed DD15 EPA 2007 with comparable engine ratings and load weights.

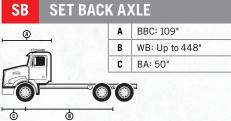
4700

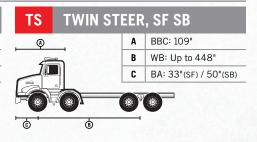




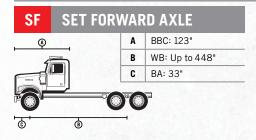
4800

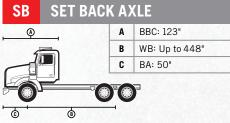


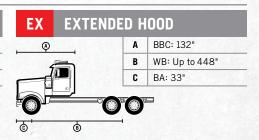


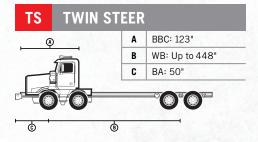


4900

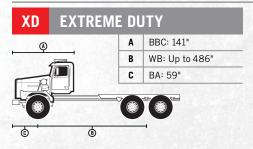


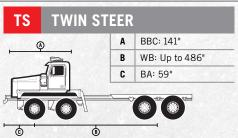






6900







For the Western Star® dealer nearest you, call 1-866-850-STAR | WESTERNSTAR.COM